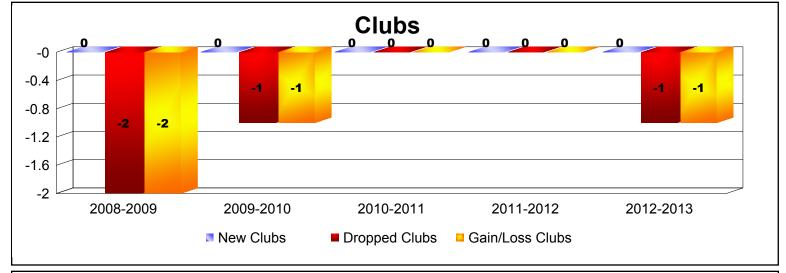
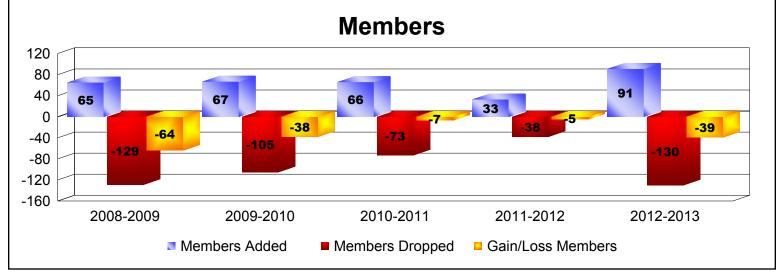
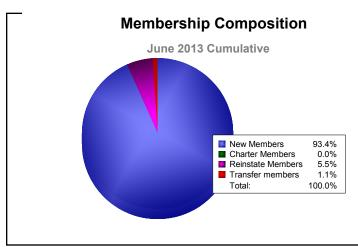
District 104 A

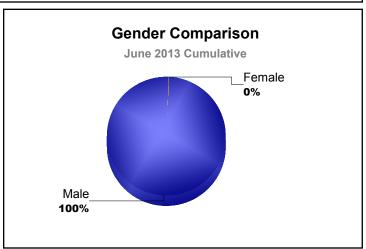
As of June 2013 Cumulative

Year	New Clubs	Dropped Clubs	Gain/ Loss Clubs	New Members	Charter Members	Reinstate Members	Transfer Members	Total Member Added	Total Members Dropped	Gain/ Loss Members
2008-2009	0	-2	-2	61	0	1	3	65	-129	-64
2009-2010	0	-1	-1	64	0	0	3	67	-105	-38
2010-2011	0	0	0	62	0	4	0	66	-73	-7
2011-2012	0	0	0	29	0	3	1	33	-38	-5
2012-2013	0	-1	-1	85	0	5	1	91	-130	-39
Average	0	-1	-1	60	0	3	2	64	-95	-31









MBR0065 Page 1 of 1 9/12/2013 11:16:47AM